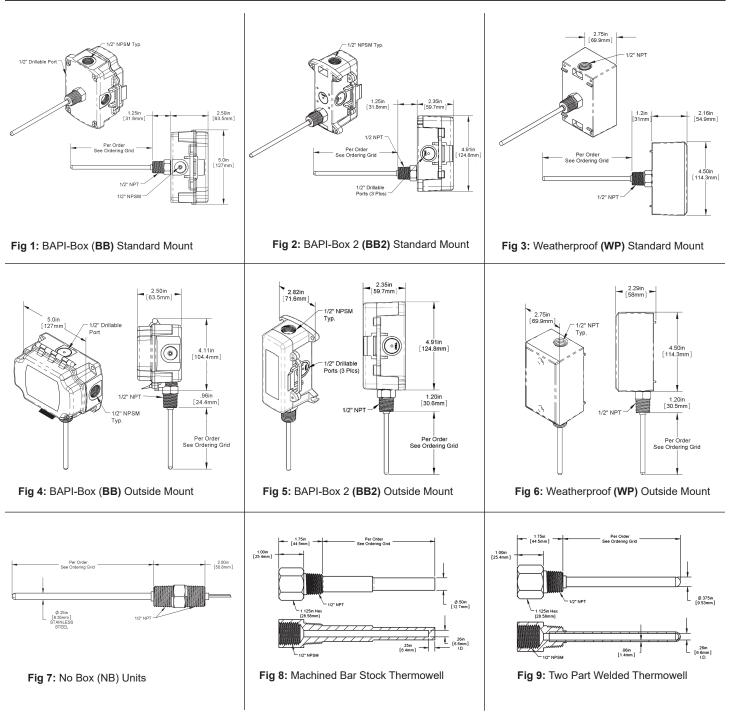


rev. 02/10/21

Overview

The BA/#-Ix-SS Double Threaded Stainless Steel (SS) Immersion Sensor is made for thermowell mounting and temperature measurement in water pipes, water tanks or cooling tower sump applications. Direct probe insertion into a Threadolet is possible without a thermowell. However, this is not recommended as it cannot be removed after the pipe is pressurized. The rigid probe and threads are made of Stainless Steel and made in different lengths for a custom thermowell fit. The BA/#-Ix-SS is available with multiple thermistor's or RTD's as shown in the specifications. Enclosure mounting styles come in plastic or metal for both NEMA 1 and NEMA 4 applications and are all plenum rated.

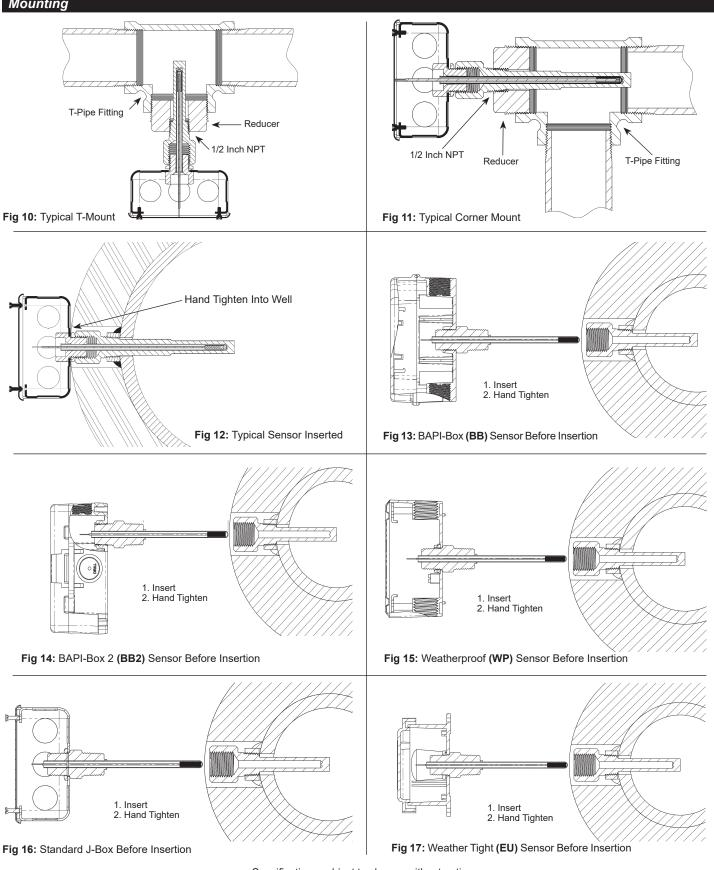
Identification





rev. 02/10/21

Mounting





rev. 02/10/21

Application: Figure 12 shows a typical thermowell and immersion probe installed into a pipe. In a properly insulated pipe with liquid or steam, the temperature is essentially the same across the entire cross section of the pipe. Usually thermowells are sized to extend to the center of the pipe; however, shorter thermowells will give proper temperature readings if properly insulated. The shorter thermowells are used in pipes with high flow velocities. See Application notes "Thermowells Explained" on our website www.bapihvac.com.

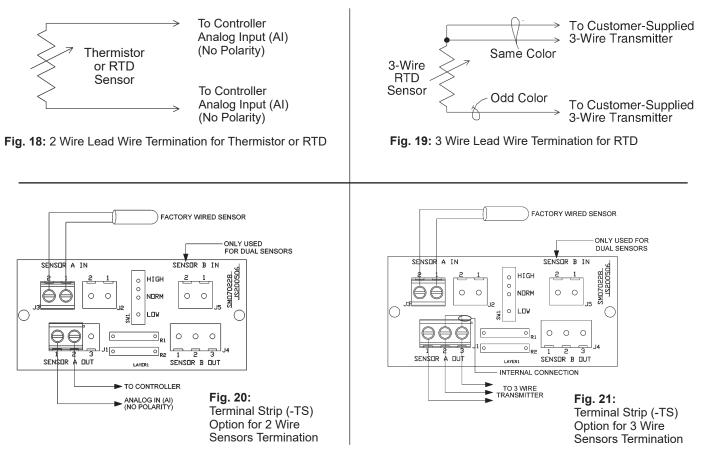
Thermowell Installer: Typically a Pipe Fitter drills a ³/₄-inch hole into the pipe where the thermowell is needed. A customer provided fitting, called a Threadolet or Weldolet, is welded to the pipe over the hole. The Threadolet has a ¹/₂" NPT thread in the center. Thread sealant such as Teflon tape or pipe dope is applied to the ¹/₂" NPT threads of the thermowell. The thermowell is then inserted into the Threadolet and tightened. Estimates on insertion depths can be seen in our Application note "Thermowells Explained" on our website www.bapihvac.com

Sensor Installation: Insert the immersion sensor into the well. Hand tighten the immersion sensor snugly without too much torque. The probe is tight fitting to the bottom and wall of the thermowell offering an accurate temperature reading. Direct probe insertion into the pipe without a thermowell is possible. However, this is not recommended as it cannot be removed after the pipe is pressurized. Apply a minimum of five turns of Teflon tap to the SS probe side threads. Insert the SS probe and ½" NPT threads into the Threadolet and tighten with a wrench to achieve a water tight seal. The probe should not touch the far inside of the water pipe or probe failure may occur.

Wiring & Termination

BAPI recommends using twisted pair of at least 22AWG and sealant filled connectors for all wire connections. Larger gauge wire may be required for long runs. All wiring must comply with the National Electric Code (NEC) and local codes. Do NOT run this device's wiring in the same conduit as high or low voltage AC power wiring.

BAPI's tests show that inaccurate signal levels are possible when AC power wiring is present in the same conduit as the sensor wires.



Specifications subject to change without notice.

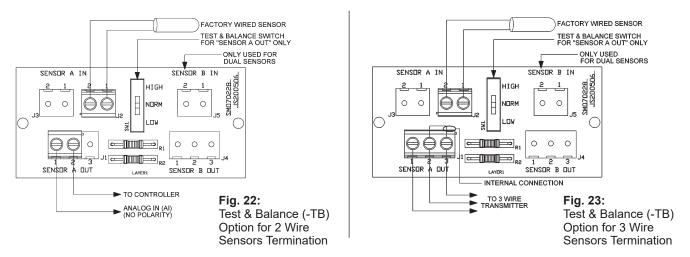


BA/#-Ix-SS Temperature Sensor

Installation & Operations

rev. 02/10/21

Wiring & Termination continued...



Diagnostics

Problems:

Possible Solutions:

- Controller reports higher or lower than actual temperature
- Confirm the input is set up correctly in the front end software
- Check wiring for proper termination & continuity. (shorted or open)
- Disconnect wires and measure sensor resistance and verify the "Sensor" output is correct.

Specifications

Sensor Thermistor RTD	Passive NTC, 2 wire PTC, 2 or 3 wire	Lead Wire Wire Insulation	22awg stranded Etched Teflon, Plenum rated
Thermistor Temp. Output Accuracy (Std) Accuracy (Hi) Stability Heat dissipation Temp. Drift Probe range	Thermal resistor Resistance ±0.36°F, (±0.2°C) ±0.18°F, (±0.1°C), [XP] option < 0.036°F/Year, (<0.02°C/Year) 2.7 mW/°C <0.02°C per year -40° to 221°F (-40° to 105°C)	Probe Probe Length Mounting Enclosure Types Weatherproof BAPI-Box	Rigid, 316 Stainless Steel, 0.25" OD 2", 4", 8" or custom per order 1/2" NPT, 316 Stainless Steel Double Threaded Fitting -WP, w/ two ½" FNPT entries, (Bell box) -BB, w/four ½" NPSM & one 1/2" Drill-outs
RTD Platinum (Pt) Platinum (Pt) Pt Accuracy (Std) Pt Accuracy (Hi)	Resistance Temperature Device 100 Ω or 1K Ω @0°C, 385 curve, 1K Ω @0°C, 375 curve	BAPI-Box 2 Enclosure Ratings No Box Weatherproof BAPI-Box BAPI-Box 2	 -BB2, w/three ½" NPSM & three 1/2" Drill-outs -NB, No Rating (Probe Only) -WP, NEMA 3R, IP14 -BB, NEMA 4, IP66 -BB2, NEMA 4, IP66
Pt Stability Pt Self Heating Pt Probe range Nickel (Ni)	±0.25°F, (±0.14°C) 0.4 °C/mW @0°C -40° to 221°F, (-40 to 105°C) 1000Ω@70°F, JCI curve	Enclosure Materials Weatherproof BAPI-Box BAPI-Box 2	-WP, Cast Aluminum, UV rated -BB, Polycarbonate, UL94V-0, UV rated -BB2, Polycarbonate, UL94V-0, UV rated
Ni Probe range Sensitivity Thermistor	 ge -40° to 221°F (-40 to 105°C) Approximate @ 32°F (0°C) Non-linier Go to bapihvac.com "Sensor Specs" 3.85Ω/°C for 1KΩ RTD 0.385Ω/°C for 100Ω RTD 2.95Ω/°F for the JCI RTD 	Ambient (Encl.) Weatherproof BAPI-Box BAPI-Box 2	0 to 100% RH, Non-condensing -WP, -40°F to 212°F, (-40° to 100°C) -BB, -40°F to 185°F, (-40° to 85°C) -BB2, -40°F to 185°F, (-40° to 85°C)
RTD (Pt) Nickel (Ni)		Agency	RoHS, *CE PT= DIN43760, IEC Pub 751-1983, JIS C1604-1989
			*Passive Thermistors $20K\Omega$ and smaller are

Specifications subject to change without notice.

CE Compliant